

Contents

Report Parameters	1
Economy Overview	2
Unemployment by Demographics	∠
Historic & Projected Trends	8
Population Characteristics	12
Inbound and Outbound Migration	14
Industry Characteristics	16
Business Characteristics	22
Workforce Characteristics	
Educational Pipeline	31
In-Demand Skills	32



Report Parameters

1 County

23015 Lincoln County, ME

Class of Worker

QCEW Employees, Non-QCEW Employees, and Self-Employed

The information in this report pertains to the chosen geographical area.

Economy Overview

34,997

Population (2020)

Population grew by 1,213 over the last 5 years and is projected to grow by 1,350 over the next 5 years. 13,635

Total Regional Employment

Jobs decreased by 756 over the last 5 years and are projected to decrease by 246 over the next 5 years.

\$57.7K

Median Household Income (2019)

Median household income is \$5.1K below the national median household income of \$62.8K.

Takeaways

- As of 2020 the region's population increased by 3.6% since 2015, growing by 1,213. Population is expected to increase by 3.9% between 2020 and 2025, adding 1,350.
- From 2015 to 2020, jobs declined by 5.2% in Lincoln County, ME from 14,390 to 13,635. This change fell short of the national growth rate of 1.3% by 6.5%. As the number of jobs declined, the labor force participation rate decreased from 55.4% to 52.2% between 2015 and 2020.
- Concerning educational attainment, **18.0% of Lincoln County, ME residents possess a Bachelor's Degree** (2.0% below the national average), and **7.2% hold an Associate's Degree** (1.4% below the national average).
- The top three industries in 2020 are Education and Hospitals (Local Government), Restaurants and Other Eating Places, and Grocery Stores.

	Population (2020)	Labor Force (2020)	Jobs (2020)	Cost of Living	GRP	Imports	Exports
Region	34,997	15,672	13,635	119.8	\$1.20B	\$1.89B	\$1.07B
Cumberland County, ME	296,875	157,397	201,978	123.4	\$23.49B	\$18.58B	\$20.07B
York County, ME	209,525	108,722	82,929	119.1	\$8.96B	\$17.31B	\$20.30B
Sagadahoc County, ME	36,221	18,825	17,479	123.2	\$1.71B	\$3.08B	\$2.89B
Waldo County, ME	39,978	19,425	13,948	115.6	\$1.46B	\$2.13B	\$1.38B
Knox County, ME	39,852	18,644	20,410	120.5	\$1.92B	\$2.48B	\$2.25B

2020 Labor Force Breakdown



Educational Attainment

Concerning educational attainment, **18.0% of Lincoln County, ME residents possess a Bachelor's Degree** (2.0% below the national average), and **7.2% hold an Associate's Degree** (1.4% below the national average).

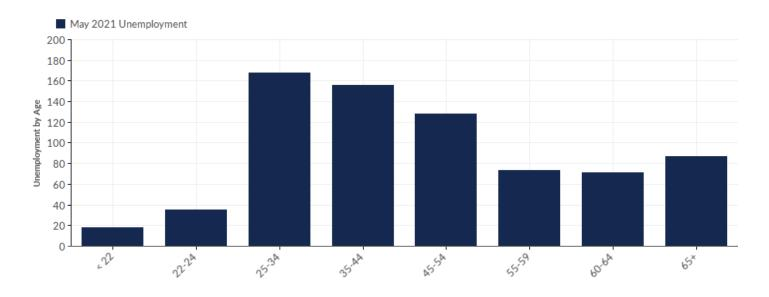


	% of Population	Population
Less Than 9th Grade	2.0%	547
9th Grade to 12th Grade	4.9%	1,306
High School Diploma	35.1%	9,440
Some College	17.1%	4,599
Associate's Degree	7.2%	1,940
Bachelor's Degree	18.0%	4,857
Graduate Degree and Higher	15.7%	4,235



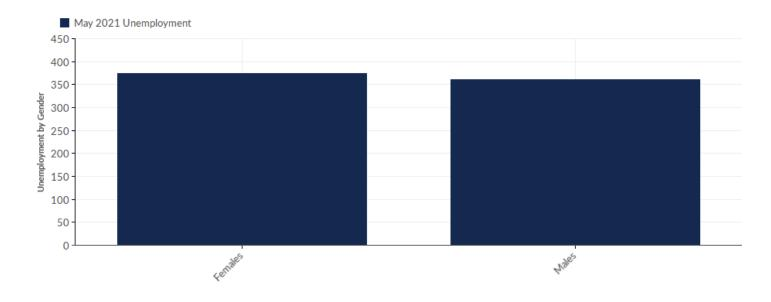
Unemployment by Demographics

Unemployment by Age



Age	Unen (N	nployment May 2021)	% of Age Cohort
< 22		18	2.45%
22-24		35	4.76%
25-34		167	22.69%
35-44		156	21.20%
45-54		128	17.39%
55-59		73	9.92%
60-64		71	9.65%
65+		87	11.82%
	Total	736	100.00%

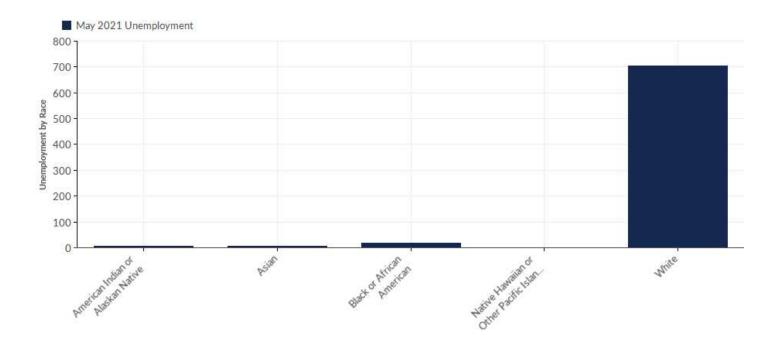
Unemployment by Gender



Gender	Unemployment (May 2021)	% of Age Cohort
Females	375	50.95%
Males	361	49.05%
	Total 736	100.00%

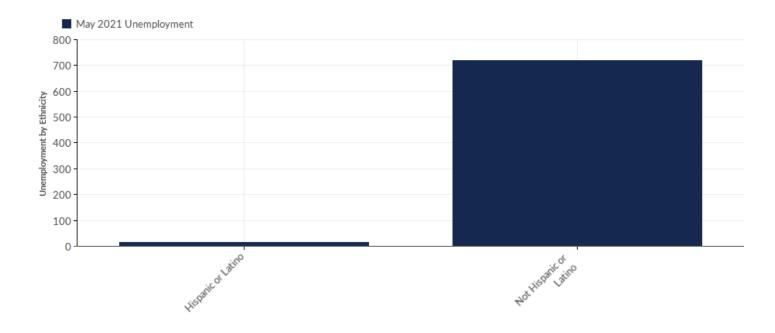
...! Emsi Economy Overview

Unemployment by Race



Race	U	nemployment (May 2021)	% of Age Cohort
American Indian or Alaskan Native		6	0.82%
Asian		7	0.95%
Black or African American		19	2.58%
Native Hawaiian or Other Pacific Islander		0	0.00%
White		704	95.65%
	Total	736	100.00%

Unemployment by Ethnicity



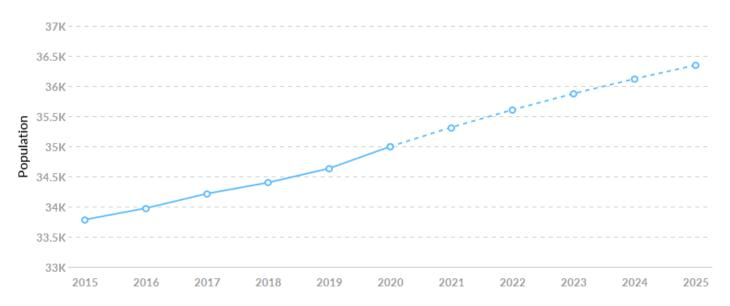
Ethnicity		employment (May 2021)	% of Age Cohort
Hispanic or Latino		16	2.17%
Not Hispanic or Latino		720	97.83%
	Total	736	100.00%



Historic & Projected Trends

Population Trends

As of 2020 the region's population **increased by 3.6%** since 2015, growing by 1,213. Population is expected to **increase by 3.9%** between 2020 and 2025, adding 1,350.

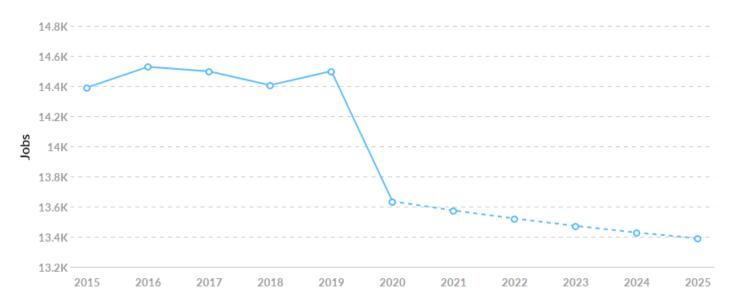


Timeframe	Population
2015	33,784
2016	33,974
2017	34,215
2018	34,399
2019	34,634
2020	34,997
2021	35,316
2022	35,606
2023	35,876
2024	36,120
2025	36,348

. I Emsi Economy Overview

Job Trends

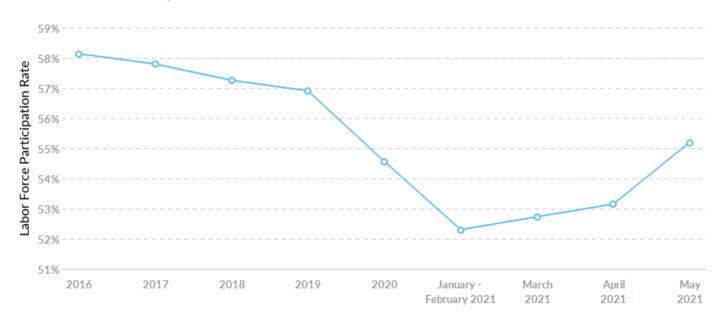
From 2015 to 2020, jobs declined by 5.2% in Lincoln County, ME from 14,390 to 13,635. This change fell short of the national growth rate of 1.3% by 6.5%.



Timeframe	Jobs
2015	14,390
2016	14,528
2017	14,498
2018	14,406
2019	14,499
2020	13,635
2021	13,575
2022	13,521
2023	13,472
2024	13,428
2025	13,389

...! Emsi Economy Overview

Labor Force Participation Rate Trends

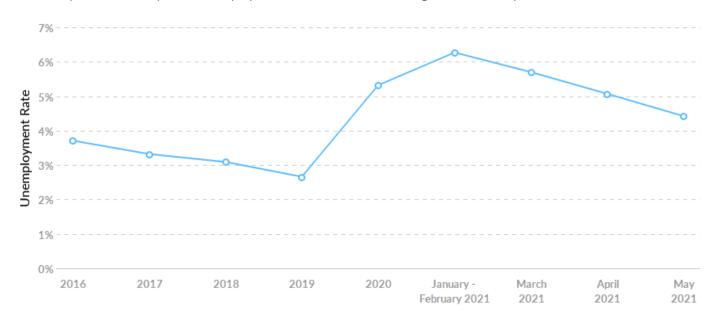


Timeframe	Labor Force Participation Rate
2016	58.14%
2017	57.80%
2018	57.26%
2019	56.91%
2020	54.57%
January - February 2021	52.30%
March 2021	52.73%
April 2021	53.15%
May 2021	55.20%

...! Emsi Economy Overview

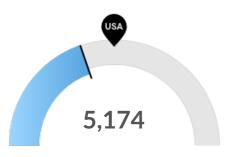
Unemployment Rate Trends

Lincoln County, ME had a May 2021 unemployment rate of 4.42%, increasing from 3.71% 5 years before.



Timeframe	Unemployment Rate
2016	3.71%
2017	3.32%
2018	3.09%
2019	2.66%
2020	5.32%
January - February 2021	6.27%
March 2021	5.70%
April 2021	5.07%
May 2021	4.42%

Population Characteristics



Lincoln County, ME has 5,174 millennials (ages 25-39). The national average for an area this size is 7,141.



USA

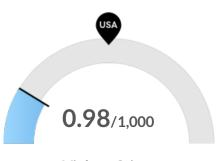
3,272Veterans

Lincoln County, ME has 3,272 veterans. The national average for an area this size is 1.924.



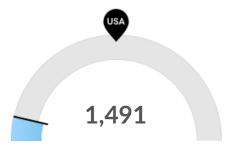
Retiring Soon

Retirement risk is high in Lincoln County, ME. The national average for an area this size is 10,183 people 55 or older, while there are 15,552 here.



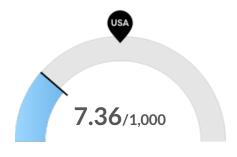
Violent Crime

Lincoln County, ME has 0.98 violent crimes per 1,000 people. The national rate is 3.53 per 1,000 people.



Racial Diversity

Racial diversity is low in Lincoln County, ME. The national average for an area this size is 13,815 racially diverse people, while there are 1,491 here.



Property Crime

Lincoln County, ME has 7.36 property crimes per 1,000 people. The national rate is 19.79 per 1,000 people.



Place of Work vs Place of Residence

Understanding where talent in Lincoln County, ME currently works compared to where talent lives can help you optimize site decisions.



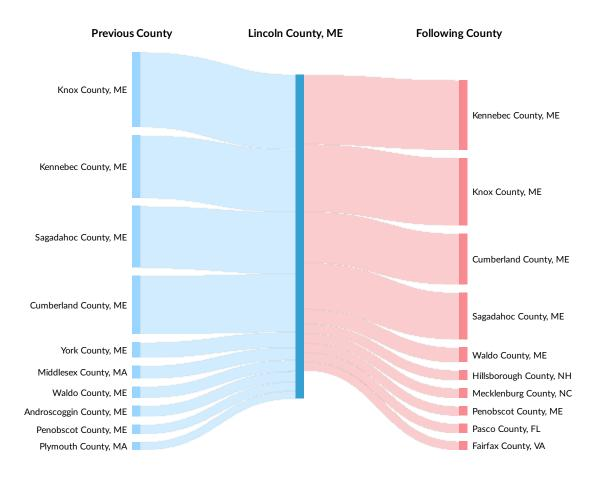
Where Talent Works				Where Talent Lives	
County	Name	2020 Employment	County	Name	2020 Workers
23015	Lincoln County, ME	13,635	23015	Lincoln County, ME	16,923



Inbound and Outbound Migration

The table below analyzes past and current residents of Lincoln County, ME. The left column shows residents of other counties migrating to Lincoln County, ME. The right column shows residents migrating from Lincoln County, ME to other counties.

As of 2019, 197 people have migrated from Knox County, ME to Lincoln County, ME. In the same year, 182 people left Lincoln County, ME migrating to Kennebec County, ME. The total Net Migration for Lincoln County, ME in 2018 was 279.



Top Previous Counties	Migrations
Knox County, ME	197
Kennebec County, ME	164
Sagadahoc County, ME	162
Cumberland County, ME	153
York County, ME	40
Middlesex County, MA	33

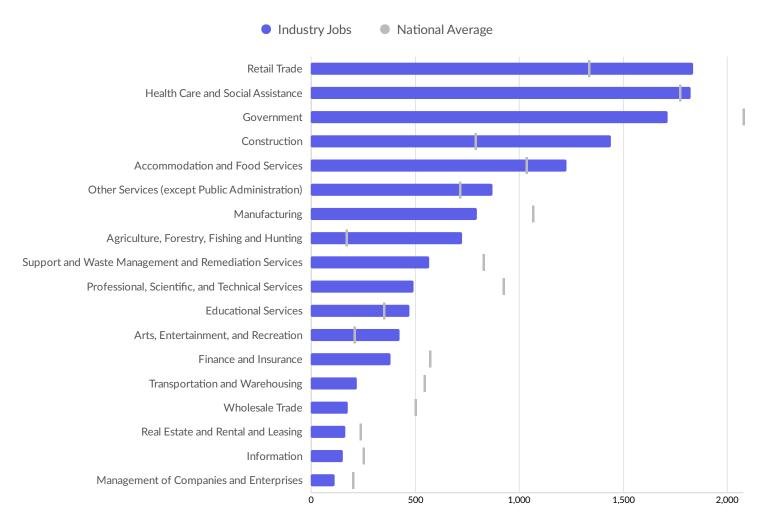
... Economy Overview

Top Previous Counties	Migrations
Waldo County, ME	29
Androscoggin County, ME	28
Penobscot County, ME	24
Plymouth County, MA	20
Oxford County, ME	16
New London County, CT	14
Aroostook County, ME	13
Hancock County, ME	12
Bastrop County, TX	11
Top Following Counties	Migrations
Kennebec County, ME	182
Knox County, ME	177
Cumberland County, ME	134
Sagadahoc County, ME	122
Waldo County, ME	38
Hillsborough County, NH	26
Mecklenburg County, NC	25
Penobscot County, ME	25
Pasco County, FL	24
Fairfax County, VA	23
Cheshire County, NH	20
Androscoggin County, ME	19
York County, ME	18
Middlesex County, MA	17
Baltimore County, MD	17



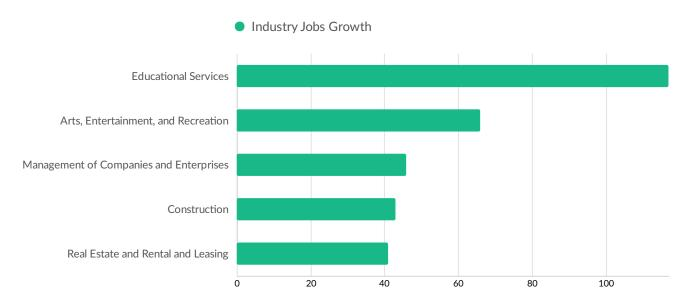
Industry Characteristics

Largest Industries



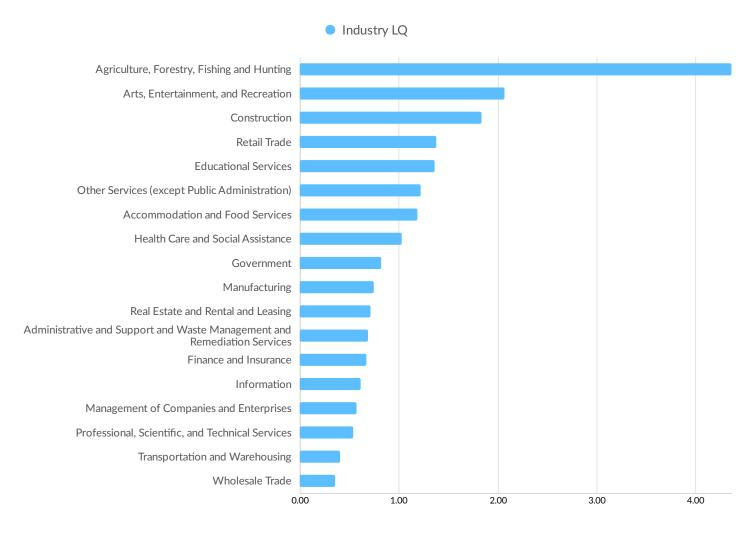


Top Growing Industries





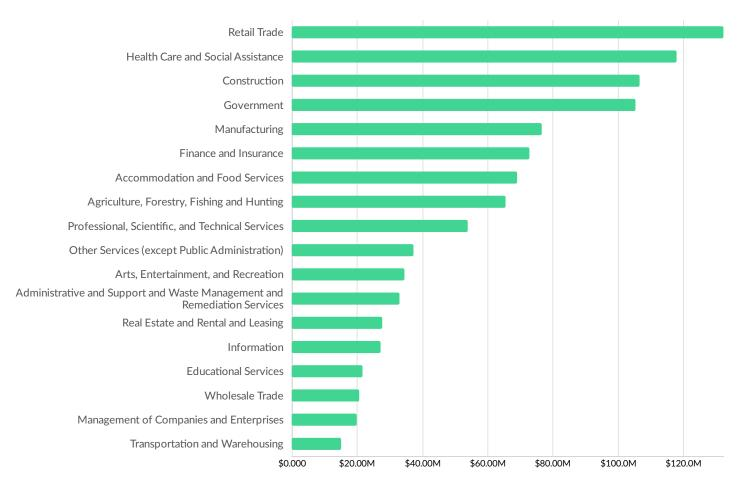
Top Industry LQ





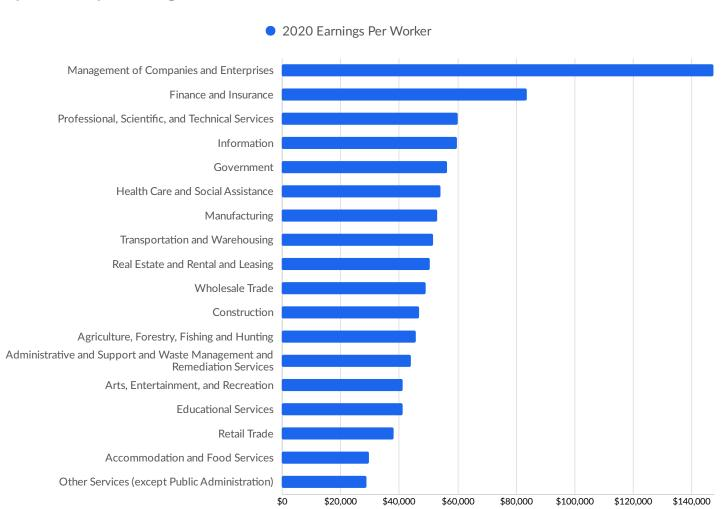
Top Industry GRP





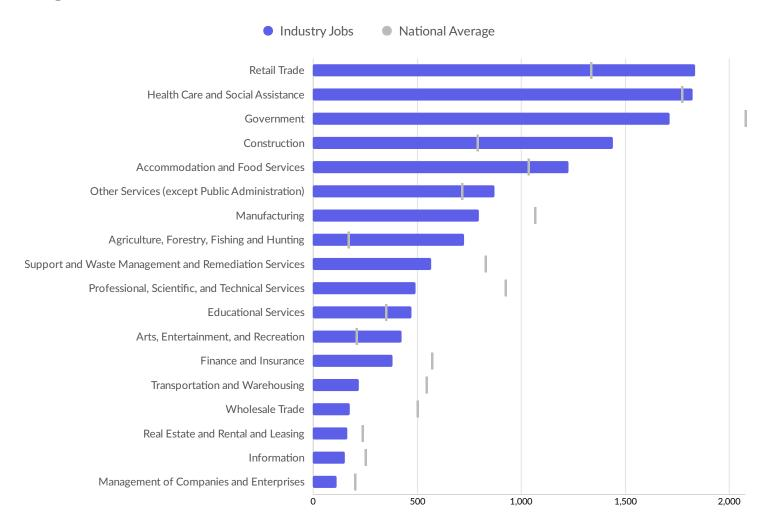


Top Industry Earnings





Largest Industries



Business Characteristics

2,533 Companies Employ Your Workers

Online profiles for your workers mention 2,533 companies as employers, with the top 10 appearing below. In the last 12 months, 630 companies in Lincoln County, ME posted job postings, with the top 10 appearing below.

Top Companies	Profiles	Top Companies Posting	Unique Postings
State of Maine	129	MaineHealth	302
General Dynamics Corporation	64	C.R. England, Inc.	186
MaineHealth	64	The Home Depot	132
Lincoln Academy Inc	46	U.S. Xpress, Inc.	117
Division of Parks and Public Lan	37	Delhaize America, LLC	116
Mainegeneral Health	34	Liveops, Inc.	98
Msad	34	Hodgdon Yachts, Inc.	87
Hannaford Bros Co.	30	Uber Eats	76
Bigelow Laboratory For Ocean S	26	Soliant Health, Inc	73
Chewonki Foundation, Inc.	26	Bath Iron Works Corporation	67

Business Size

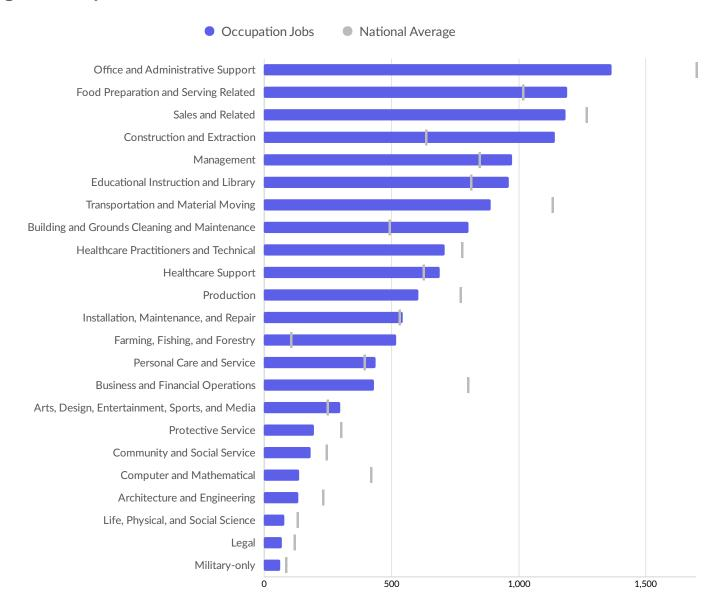


^{*}Business Data by DatabaseUSA.com is third-party data provided by Emsi to its customers as a convenience, and Emsi does not endorse or warrant its accuracy or consistency with other published Emsi data. In most cases, the Business Count will not match total companies with profiles on the summary tab.



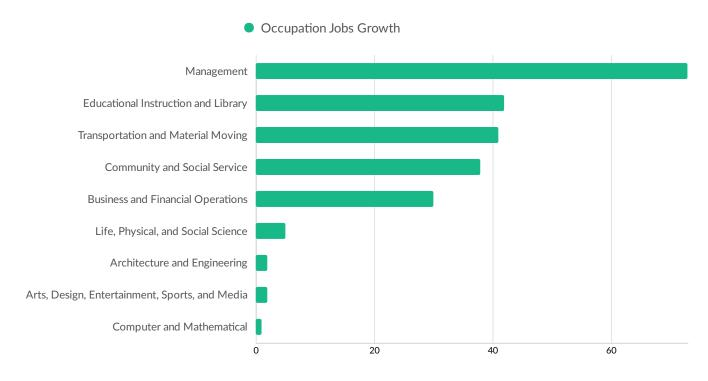
Workforce Characteristics

Largest Occupations



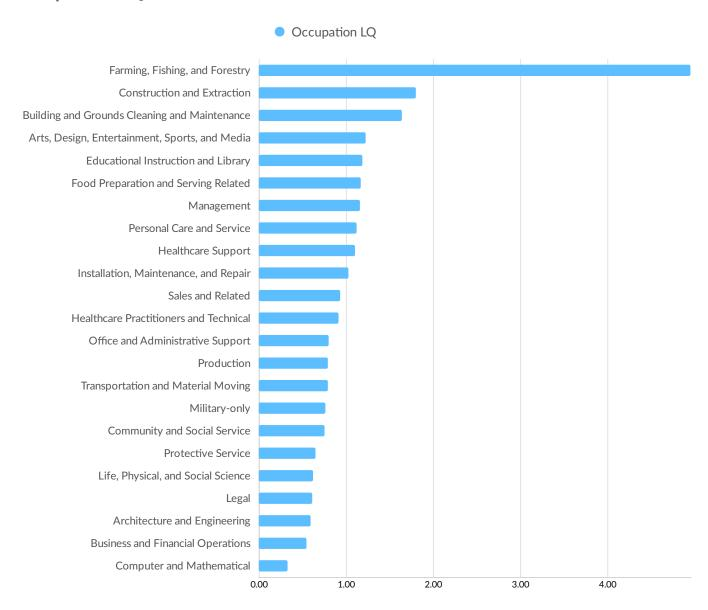


Top Growing Occupations





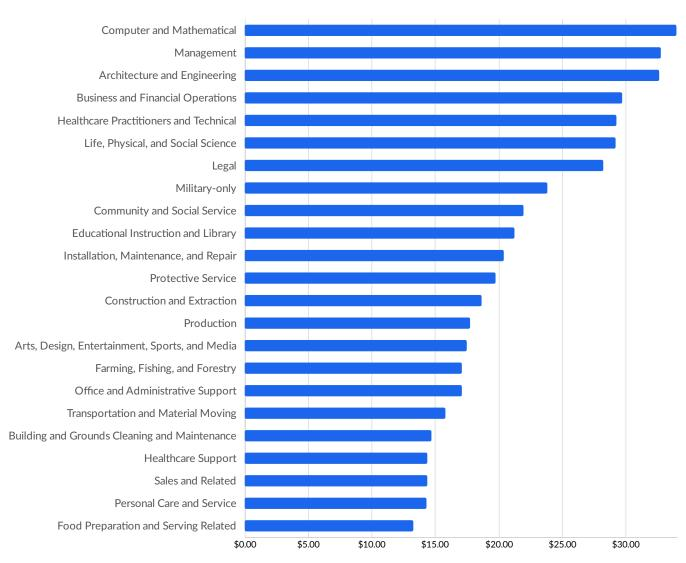
Top Occupation LQ





Top Occupation Earnings

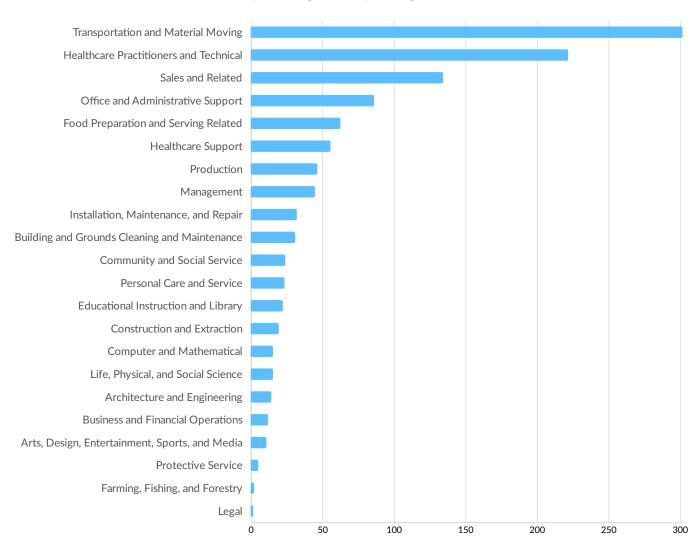
2020 Median Hourly Earnings



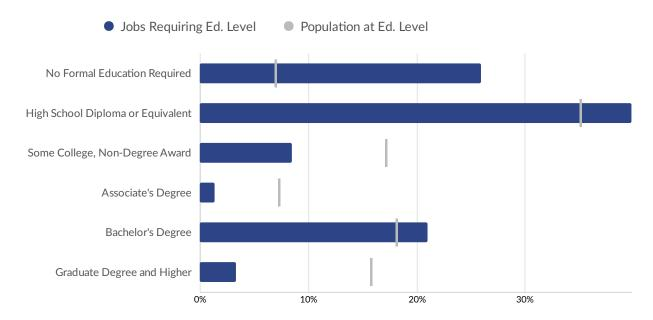


Top Posted Occupations

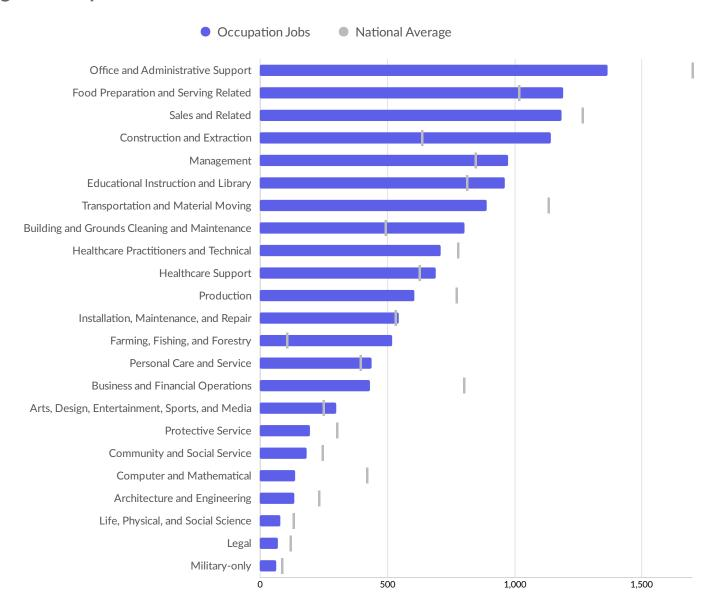
Unique Average Monthly Postings



Underemployment



Largest Occupations





Educational Pipeline

Over the last 5 years, no schools in Lincoln County, ME produced graduates.

In-Demand Skills

